

## SWCX1 SWEPT QUARTZ CRYSTALS

6 MHz to 250 MHz

Radiation Resistant. Miniature Surface Mount and Leaded Quartz Crystals

#### **DESCRIPTION**

For applications that require resistance to radiation, Statek offers our swept quartz AT-cut resonators. Made with cultured quartz that is electrically "swept" at high temperature to remove interstitial impurities within the crystalline structure, these resonators are superior to those utilizing non-swept quartz in maintaining their frequency and other electrical characteristics under exposure to radiation levels of 100 krad (1 kGy) and greater. As Rad-Hard applications typically require various degrees of high-reliability components, Statek offers these resonators in three distinct screening options to meet mission critical program requirements from Engineering to Flight.

#### **FEATURES**

- Radiation tolerance up to 100 kRad total dose
- High shock and vibration resistance
- Ultra high reliability
- Custom designs available
- Military and space screening available
- Low aging
- Designed, manufactured and tested in the USA
- Critical processes performed in class 10 cleanroom

#### **APPLICATIONS**


Military & Aerospace

- Satellite
- Space exploration systems
- Deep space probes
- Telemetry

#### PACKAGING OPTIONS

- Tray Pack (standard for Leaded, option for SM)
- 16mm tape, 7" or 13" reels (only for SM) Per EIA 481 (see Tape and Reel data sheet 10109)





#### DIMENSIONS<sup>1</sup>

Surface Mount			Leaded			
	TYPICAL			TYPICAL		
DIM	inches	mm	inches	mm		
А	0.315	8.00	0.315	8.00		
В	0.140	3.56	0.140	3.56		
C (max)	0.070	1.78	0.070	1.78		
D	0.045	1.14	0.310	7.87		
Е	0.060	1.52	0.020	1.02		
F	_	-	0.150	3.81		

03 Lead dimension

Width = .018" (.46 mm) typical Thickness = .012" (.30 mm) typical

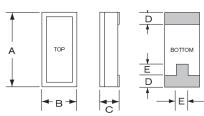
1. Other package options are available; contact factory

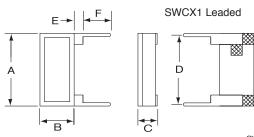
#### TERMINATIONS AVAILABLE SM / LEADED

<u>Designation</u>	<u>Termination</u>
SM1	Gold Plated
SM2 / 03	Solder Plated
SM3 / 03	Solder Dipped

### PACKAGE DIMENSIONS







SWCX1 10199 - Rev C



# ELECTRICAL SPECIFICATIONS TABLE<sup>1</sup> (Specifications shown are typical unless otherwise noted.)

SM or Leaded	Frequency Range	Motional Resistance R1 @ 25°C	Motional Capacitance C1 @ 25°C	Shunt Capacitance C0 @ 25°C	Quality Factor Q @ 25°C	Load Capacitance CL	Drive Level
SWCX1 (SM) SWCX1 (03)	6.0 MHz to 250 MHz	25 @ 32 MHz 15 @ 155.2 MHz		2.3 pF @ 32 MHz 2.3 pF @ 155.2 MHz	30 k @ 32 MHz 30 k @ 155.2 MHz	- F /	$500 \mu$ W Max f $\leq 50$ MHz $200 \mu$ W Max f $> 50$ MHz

# GENERAL SPECIFICATIONS TABLE<sup>1</sup> (Specifications shown are typical unless otherwise noted.)

SM or Leaded	Frequency Range	Calibration Tolerance @ 25°C	Frequency Temperature Stability	Aging, first year	Shock, survival <sup>2</sup>	Vibration, survival	Standard CX data sheet
SWCX1 (SM) SWCX1 (03)	6.0 MHz to 250 MHz	± 100 ppm, or tighter as required	Please refer to CX1 AT data sheet	2 ppm Max	3,000 g peak 0.3 ms, ½ sine	20 g, 10-2,000 Hz swept sine	10127 CX1 AT/ 10107 CX1 SM AT

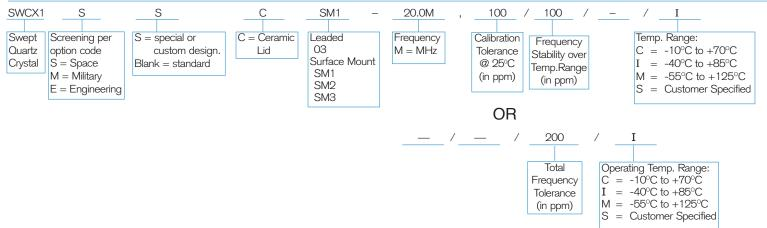
<sup>1.</sup> For more detailed specifications on crystals, refer to standard crystal datasheets.

### STANDARD TESTS & SCREENING OPTIONS

Code		<b>;</b>				
S	М	Е	Item	Method	Comments	
Χ	Х	х	Made with swept quartz			
Х	х		Internal visual (pre-seal)	Statek internal standard		
Х			PIND testing	MIL-STD-883 Method 2020 Condition A	Performed in both the width and thickness directions.	
Х			Radiographic inspection	MIL-STD-202 Method 209		
Х	Х		Unwanted modes	MIL-PRF-3098	Spurious-mode ratio 2:1 or greater	
Х	х		Low temperature storage	MIL-PRF-3098	Resistance must meet specification at this low temperature.	
Х	х		Frequency and resistance over operating temperature range	MIL-PRF-3098	Measure every 2.5 degree C or tighter over operating temperature range; frequency and resistance must meet specification.	
х	х		Accelerated aging	105 degree C for a minimum of 160 hours	Frequency and resistance must meet specification after aging; maximum allowed change in series frequency 5 ppm.	
Х	х	х	Seal test (fine leak)	MIL-STD-883 Method 1014 Condition A1		
Х	х	Х	Seal test (gross leak)	MIL-STD-883 Method 1014 Condition C		
Χ	Х	х	Final electrical test	$\pi$ -network measurement per IEC 60444	Measure F <sub>S</sub> , R <sub>1</sub> , C <sub>1</sub> , C <sub>0</sub> , Q, and F <sub>L</sub>	
х	х	х	External visual (post-seal)	Statek internal standard		

S: For space-based applications.

## HOW TO ORDER SWCX1 SWEPT CRYSTALS NOTE: Example only. For Specific ordering requirements, call us at ++1 714-639-7810



SWCX1 10199 - Rev C





<sup>2.</sup> Higher shock available.

M: For military applications.

E: For engineering prototypes and applications not requiring the additional screening.