


Ceramic Plate Series CP14,35,06 Thermoelectric Modules

Innovative **Technology** for a **Connected** World



The Ceramic Plate (CP) Series of Thermoelectric Modules (TEMs) is considered 'the standard' in the thermoelectric industry.

This broad product line of high-performance and highly reliable TEMs is available in numerous heat pumping capacities, geometric shapes, and input power ranges. Assembled with Bismuth Telluride semiconductor material and thermally conductive Aluminum Oxide ceramics, the CP Series is designed for higher current and large heat-pumping applications.

FEATURES

- Precise Temperature Control
- Compact Geometric Sizes
- Reliable Solid State Operation
- No Sound or Vibration
- Environmentally Friendly
- DC Operation
- RoHS Compliant

APPLICATIONS

- Medical Lasers
- Lab Science Instrumentation
- Clinical Diagnostic Systems
- Photonics Laser Systems
- Electronic Enclosure Cooling
- Food & Beverage Cooling
- Chillers (Liquid Cooling)

PERFORMANCE SPECIFICATIONS					
Hot Side Temperature (°C)	25°C	50°C			
Qmax (Watts)	14.2	15.5			
Delta Tmax (°C)	67	77			
Imax (Amps)	6.0	6.0			
Vmax (Volts)	4.0	4.5			
Module Resistance (Ohms)	0.62	0.70			

SUFFIX	THICKNESS (PRIOR TO TINNING)	FLATNESS & PARALLELISM	HOT FACE	COLD FACE	Lead Length	
L1	0.150" ± 0.001"	0.001" / 0.001"	Lapped	Lapped	4.5″	
L2	$0.150'' \pm 0.0005''$	0.0005" / 0.0005"	Lapped	Lapped	4.5″	
ML	$0.154 \pm 0.010''$	0.010" / 0.010"	Metallized	Lapped	4.5″	
LM	$0.154 \pm 0.010''$	0.010" / 0.010"	Lapped	Metallized	4.5″	
MM	$0.158 \pm 0.010''$	0.010" / 0.010"	Metallized	Metallized	4.5″	

SEALING OPTION

SUFFIX	SEALANT	COLOR	TEMP RANGE	DESCRIPTION
RT	RTV	White	-60 to 204 °C	Non-corrosive, silicone adhesive sealant
EP	Ероху	Black	-55 to 150 °C	Low density syntactic foam epoxy encapsulant

global solutions: local support ...

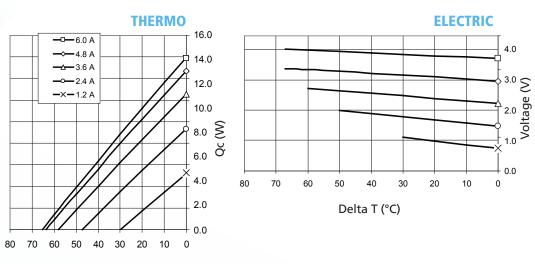
Americas: +1 888.246.9050 Europe: +46.31.704.67.57 Asia: +86.755.2714.1166

clv.customerpos@lairdtech.com www.lairdtech.com



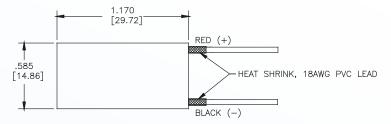
Ceramic Plate Series CP14,35,06 Thermoelectric Modules

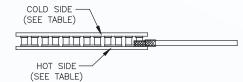
Innovative **Technology** for a **Connected** World

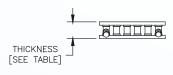


Performance Curves at Th = 25°C









Ceramic Material: Alumina (Al_2O_3) Solder Construction: 138°C, Bismuth Tin (BiSn)

OPERATING TIPS

- Max Operating Temperature: 80°C
- Do not exceed Imax or Vmax when operating module
- Reference assembly guidelines for recommended installation
- Solder tinning also available on metallized ceramics

THR-DS-CP14,35,06,L1,W4.5 0310

Any information furnished by Laird Technologies, Inc. and its agents is believed to be accurate and reliable. All specifications are subject to change without notice. Responsibility for the use and application of Laird Technologies materials reds with the end user, since Laird Technologies materials agents cannot be aware of all potential uses. Laird Technologies maters no warranties as to the fitness, merchantability or suitability of any Laird Technologies materials or products for any specific or general uses. Laird Technologies shall not be liable for incidental or consequential damages of any kind. All Laird Technologies products are sold pursuant to the Laird Technologies Terms and Conditions of sale in effect from time a copy of which will be furnished upon request. © Copyright 2010 Laird Technologies Loga, and other marks are trademark or registred tade marks or clairdered tademarks or claird chandologies, Inc. or an affiliase company thereof. Other product or service names may be the property of third parties. Nothing herein provides a license under any Laird Technologies or any third party intellectual property rights.